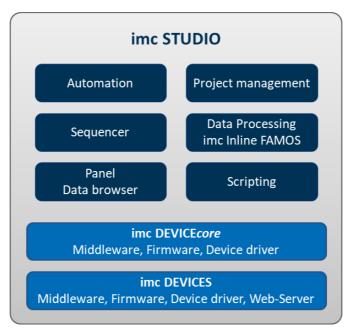


# imc STUDIO vs. imc DEVICEcore and imc DEVICES

imc STUDIO is the current universal operating software for imc measurement systems such as the imc CRONOS family of systems, imc SPARTAN, imc C-SERIES, imc BUSDAQ, imc ARGUSfit or imc EOS.

This software is installed on a PC. Along with the PC software, the installation comprises components such as device drivers and firmware. The firmware is loaded into the system hardware in a firmware update. Some other components constitute so-called "*middleware*", which serves as an interface between the elements of the system and the PC.



## imc DEVICEcore and imc DEVICES as a driver package for imc STUDIO

The drivers and firmware components for imc devices are provided in "imc DEVICE*core*" and "imc DEVICES". Thus, at least one of the two driver packages is a necessary requirement for operating imc devices under imc STUDIO.

- imc DEVICE*core*: For devices belonging to the <u>firmware group B 5 e.g ARGUS</u> e.g ARGUS fit, EOS
- imc DEVICES: For devices belonging to the <u>firmware group A 5</u> e.g. CRONOS family, C-SERIES, SPARTAN, BUSDAQ

Both packages can be installed and operated in parallel. The software and the devices automatically apply the appropriate package.



Note

## Parallel operation

imc DEVICEcore: The associated firmware- and driver package ships with the software used, and is installed in the software's installation folder. Any other installations are not recognized and thus cannot be used. In some cases, a firmware update is not mandatory. In such cases, the update is available to you as "optional". However, we still recommend performing the update, since every update not only implements improvements, but also fixes any bugs.

**imc DEVICES**: It is possible to work with multiple groups of imc DEVICES simultaneously and in parallel. In special cases, this may be relevant or even recommendable, particularly in conjunction with the use of multiple devices.



#### Compatibility between imc STUDIO and imc DEVICEcore

In regard to the use of imc DEVICEcore as the device driver, there is a clear assignment:

imc STUDIO version	assigned firmware version
2022 R1	3.4 R2
2022 R2	3.5 R1
2022 R3	3.5 R2
2023 R2	3.6 R2
2023 R3	3.6 R3
2023 R6	3.6 R6
2024 R1	3.7 R1

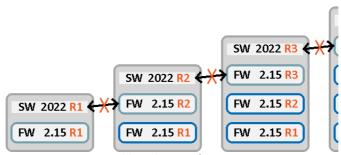
## Compatibility between imc STUDIO and imc DEVICES

In regard to the use of imc DEVICES as the device driver, there is a clear distinction determining the compatibility of versions/version groups:

imc STUDIO version	assigned firmware / version group	additionally compatible
5.0 R1	2.8 R5	2.8 R3
5.0 R3	2.8 R7	2.8 R3, 2.8 R5
5.0 R5+	2.9	2.8 R3, 2.8 R5, 2.8 R7
5.2 R1-R2	2.10	
5.2 R3-R9	2.11	2.10
5.2 R10+	2.13	2.10, 2.11
2022	2.15	2.14
2023	2.16	2.14, 2.15
2024	2.17	2.14, 2.15, 2.16

**For version 5.2**, the applicable rule is: the assigned version group and all **predecessor groups going back to 2.10** are compatible with the imc STUDIO-version used.

As of version 2022, the applicable rule is: the assigned version group and all predecessor groups going back to 2.14 are compatible with the imc STUDIO-version used.



Not compatible with newer firmware versions



#### Overview of the versions

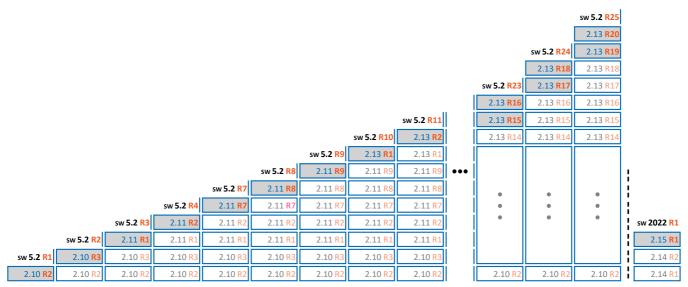


Table: Overview of the versions 5.2

								sw 2024 R1
							sw 2023 R6	2.17 <b>R1</b>
						sw 2023 R5	2.16 <b>R6</b>	2.16 R6
					sw 2023 R4	2.16 <b>R5</b>	2.16 R5	2.16 R5
				sw 2023 R3	2.16 <b>R4</b>	2.16 R4	2.16 R4	2.16 R4
			sw 2023 R2	2.16 <b>R3</b>	2.16 R3	2.16 R3	2.16 R3	2.16 R3
			2.16 <b>R2</b>	2.16 R2				
		sw 2022 R3	2.16 <b>R1</b>	2.16 <b>R1</b>	2.16 <b>R1</b>	2.16 R1	2.16 R1	2.16 R1
	sw 2022 R2	2.15 <b>R3</b>	2.15 R3					
sw 2022 R1	2.15 <b>R2</b>	2.15 R2						
2.15 <b>R1</b>	2.15 R1	2.15 <b>R1</b>	2.15 R1	2.15 <b>R1</b>	2.15 <b>R1</b>	2.15 R1	2.15 R1	2.15 R1
2.14 R2								
2.14 <b>R1</b>	2.14 R1	2.14 <b>R1</b>						

Table: Overview of the versions 202x

# Installation

# Components of the product installation medium

When imc STUDIO is installed from the installation medium or after downloading the installation package, supplemental components are installed along with the actual core product. In particular, this includes an up-to-date and appropriate version of the driver packages (imc DEVICEcore / imc DEVICES). Further global system components, which are also used by other imc products (such as the curve window, etc.) are grouped under the package name "imc Shared Components".

Following the installation procedure, it is possible to specify whether the components are to be installed either automatically, or individually upon selection.

## Info on imc STUDIO

#### imc STUDIO and imc DEVICEcore / imc DEVICES



## **Update-Installation and uninstalling**

When installing an update of imc STUDIO which replaces an existing older version with an up-to-date version, it is generally recommended to uninstall the older version.

However, this procedure intentionally does not include automatic uninstalling of the older version of the imc DEVICES driver package.

In contrast to imc DEVICES, the driver package imc DEVICE*core* will always reside in its latest version, only. This is why it will always completely deinstall upon deinstallation of imc STUDIO.



Note

imc DEVICES

To ensure that imc STUDIO also uses up-to-date drivers and firmware, please uninstall any existing older versions of imc DEVICES. This can also be performed subsequent to the completed installation of imc STUDIO by means of the Windows Control Panel.plate

## **Determining what versions are used**

The file "ReadMe.txt" which comes with the installation package explicitly lists all components along with their version numbers and creation dates.

When in doubt, it is possible to view in the "Info" dialog of the imc STUDIO program currently running in order to learn what version of imc DEVICEcore and imc DEVICES was installed in conjunction with imc STUDIO.

Additionally, it is possible to use the dialog "Device Properties" pertaining to the currently connected device in order to verify whether this driver version actually was loaded to the device. In case only a single (current) version of imc DEVICES is located on the computer, then performing the "Prepare" procedure on the configuration always ensures that this version is transferred to the device (by firmware update).

# Nomenclature of the data media and installation packages

The circumstances regarding imc STUDIO's software components, as just described, explain the necessity of maintaining a detailed and structured version nomenclature.

First of all, the installation medium/download package contains a version of imc STUDIO, for instance "imc STUDIO 2024 R1", which is uniquely denoted by its Build-date.

The assigned version of imc DEVICES, for example "imc DEVICES 2.17 R1", is also relevant, as it often has its own (differing) Build-date.

Additional supplements are then denoted by the designation "AddOn" with an appended unique date, for instance imc STUDIO 2023 R5 2023-12-07 AddOn 2024-01-19. Any changes to imc DEVICES such as firmware patches are listed and typically annotated in the file AddOn\_Info.txt.



# **Device overview**

Some of the capabilities discussed in this document only pertain to certain device models. The associated device groups are indicated at the respective locations. The groups are shown in the following table which can be used with imc STUDIO.

with fine 310D						not available CRXT imc CRONOS-XT				standard     CRFX imc CRONOSflex			x	O CRC		nal RONOS <i>compact</i>	
imc device	SPARTAN	BUSDAQ	BUSLOG <i>flex</i>	BUSDAQ <i>flex</i>	SPARTAN-R SPARTAN-N	CRSL-N CRC-400	C1-N C-SERIE-N	C1-FD C-SERIE-FD	CRFX-400	CRFX-2000	CRC-2000G	CRC-400GP	CRFX-2000G	CRFX-2000GP	CRXT	EOS	ARGU <i>Sfit</i>
Driver package	imc DEVICES															imc DEVICE <i>core</i>	
Firmware group								Α								В	
Device group		Δ	4				A5			A6	A6 A7						B11
SN <sup>1</sup>		1	.3				14			16			19			4120	416
TCP/IP Interface [MBit/s]	100				100				100		1000				1000	1000	
Sampl.Rate <sup>2</sup> [kHz]		400				400				2000 / 400 <sup>3</sup>	2000 / 400 <sup>3</sup>	2000 / 400 <sup>3</sup>	2000	2000	2000	4000	5000
STUDIO Monitor supported		•	•			•						•				_	_
Connections <sup>4</sup>		4	4				4			4			4			_	_
						Si	gnal pro	ocessing	in the	device							
Online FAMOS	0	0	_	0	0	•	•	•	•	•	_		•			_	•
Preprocessing original channel	•	_	_	_	•	•	•	•	_	•	•	•	_	_	_	_	_
Preprocessing monitor channel	•	_	_	_	•	•	•	•	_	•	•	•	_	_	_	_	•
								Data Sto	orage								
CF			•				•			_	_						_
Express Card		-								•	_					_	_
CFast		-								_	_		•				_
USB		-								•	•	•	•	•			
microSD										_	-				_	•	
Storage on network drive		•	•		•				•	•				_	_		
Internal hard disk	0	(o) <sup>5</sup>	_	_	0 0 0				0	0					•		
							Sy	nchron	ization								
DCF		(	•		•					•	•					_	_
IRIG-B	_	_	•	•	•			•	•					•	•		
GPS	•	•	_	(●) <sup>6</sup>	•			•			•			_	•		
NTP	_	_	•	•	•			•			•			•	•		
PTP		-							_	_	•	_	•	•	_	_	
Phase offset correction	_	_	•	•	•			•			•			•	•		

- 1 Extend serial number range by four digits (three for imc EOS)
- 2 Max. aggregate sampling rate (see data sheet)
- 3 2000 via EtherCAT else 400
- 4 Number of imc STUDIO Monitor-connections or imc REMOTE (as of 14xxxx) connections
- 5 not available for imc BUSDAQ-2
- 6 not available for imc BUSDAQflex-2-S

# **Contact imc**



#### **Address**

imc Test & Measurement GmbH Voltastr. 5 13355 Berlin

Phone: (Germany): +49 30 467090-0

E-Mail: <u>info@imc-tm.de</u>

Internet: <a href="https://www.imc-tm.com">https://www.imc-tm.com</a>

#### **Tech support**

If you have problems or questions, please contact our tech support:

Phone: (Germany): +49 30 467090-26

E-Mail: hotline@imc-tm.de

Internet: https://www.imc-tm.com/service-training/

#### imc ACADEMY - Training center

The safe handling of measurement devices requires a good knowledge of the system. At our training center, experienced specialists are here to share their knowledge.

E-Mail: <u>schulung@imc-tm.de</u>

Internet: <a href="https://www.imc-tm.com/service-training/imc-academy">https://www.imc-tm.com/service-training/imc-academy</a>

#### **International partners**

You will find the contact person responsible for you in our overview list of imc partners:

Internet: <a href="https://www.imc-tm.com/imc-worldwide/">https://www.imc-tm.com/imc-worldwide/</a>

#### imc @ Social Media

https://www.facebook.com/imcTestMeasurement

https://www.youtube.com/c/imcTestMeasurementGmbH

https://twitter.com/imc\_de

https://www.linkedin.com/company/imc-test-&-measurement-gmbh